FIM II

ULTRA HIGH-POWER LED BAR



DESCRIPTION

The FIM II is an ultra high-output compact linear LED bar designed for architectural feature and general lighting applications.

Powered by the latest Lumileds LUXEON Rebel LEDs, the FIM II is available in RGB, single colour, or tunable white. It's perfect for lighting heritage buildings, architectural features, grazing walls, lighting passages, stairways, windows, and much more.

Fully dimmable with integral DMX and RDM for remote address-setting and diagnostics, the FIM II is the perfect choice for special effect feature lighting.

FEATURES

Collimators High precision optics available in narrow, medium, wide, and elliptical angles to suit every

Lens Transparent, weatherproof, and shock-resistant. Housing Anodised aluminium, custom colours available*. Cable Combined UV-stabilised outdoor power/data cable with custom 7-pin in/out connectors for easy installation. Simply daisy-chain together.

Adjustable Bracket Allows the mounting of the luminaire in any working position.

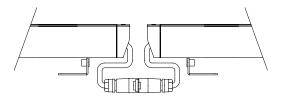












Easy Installation

Combined 240V & DMX data cable for quick and easy daisy-chained installation. Perfect for heritage buildings where multiple penetrations are not allowed.



Custom Extension Cables

Allowing completely custom installations that negate the need for on-site terminations and unsightly junction boxes (FIM II only)



Official Partner:





ULTRA HIGH-POWER LED BAR



PRELIMINARY DATA

SPECIFICATIONS

Housing

Aluminium

- anodised or powder-coated

Ingress Protection

IP66

Control

DMX512, RDM*

(Remote Device Management) Onboard thermal management with RDM monitoring and current (brightness) reduction in the event of overheating.

*DMX start address and diagnotics requires a compatible RDM Tool and software.

LEDs

Lumileds Rebel LEDs FIM 600: 18 LEDs x 1.2W FIM 900: 27 LEDs x 1.2W FIM 1200: 36 LEDs x 1.2W

LED Optics

Specify at time of order: 6°, 20°, 30°, 45°, 9 x 45° Also available with no optics or custom beam angles – contact Space Cannon.

LED Colours

RGB (3000K or 4000K)
Single colour:
Red, Green, Blue, Amber, Cool
White, Warm White.
Also available in tunable white.

Power

90-250VAC 50/60Hz single phase with over-voltage, overload, and short-circuit protection FIM 600: 22W

FIM 600: 22W FIM 900: 33W FIM 1200: 44W

Accessories

Standard mounting bracket

Accessories not included

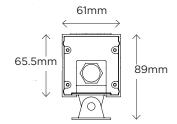
DMX controller Wall-mount bracket

Specifications subject to change without notice. Updated Nov 2017.

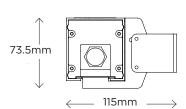
DIMENSIONS



Standard Mounting Bracket



Wall-Mount Bracket







FIM II ULTRA HIGH-POWER LED BAR



