NIRO 30L

ROUND ADJUSTABLE LED DOWNLIGHT • L-SERIES

DESCRIPTION

Trim: Die-cast Aluminium (white standard) **Body:** Die-cast Aluminium (white standard)

Safety Cover: Clear PC Reflector: Aluminium

Weight: 1.2kg Cutout: Ø175mm

FEATURES

- 5-year Electrical System Warranty
- High Colour Consistency (MacAdam 3 SDCM)
- Future-proof: Interchangeable LED Modules (Zhaga) — www.zhagastandard.org
- Passive Cooling
- Dimmable¹
- CRI >80
- Tiltable 20°
- Also available in 2700K and 5000K







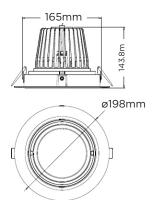




ORDERING CODE ²	DESCRIPTION	POWER WATTAGE	LUMEN OUTPUT	
			CRI>80	CRI>90
112030-XX-YY-ZZ	NIRO 30L ROUND ADJ. LED DOWNLIGHT 3000K 15°	30	2913	2454
112031-XX-YY-ZZ	NIRO 30L ROUND ADJ. LED DOWNLIGHT 3000K 20°	30	2804	2392
112032-XX-YY-ZZ	NIRO 30L ROUND ADJ. LED DOWNLIGHT 3000K 45°	30	2804	2283
112033-XX-YY-ZZ	NIRO 30L ROUND ADJ. LED DOWNLIGHT 4000K 15°	30	3130	2577
112034-XX-YY-ZZ	NIRO 30L ROUND ADJ. LED DOWNLIGHT 4000K 20°	30	3032	2512
112035-XX-YY-ZZ	NIRO 30L ROUND ADJ. LED DOWNLIGHT 4000K 45°	30	2906	2397

- 1 Phase-dimming please contact your local representative for further information.
- 2 Ordering codes:
 - XX = CRI (refer to table)
 - YY = Control Options (ND = Non-Dim, PD = Phase Dim, DA = DALI, DMX = DMX512)
 - ZZ = LED module (BL = Bridgelux)

Specifications subject to change without notice. Updated 23 Jan 2017.







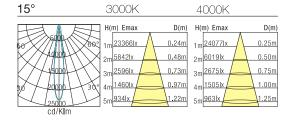
NIRO 30L

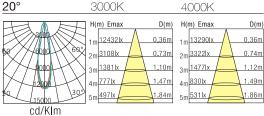


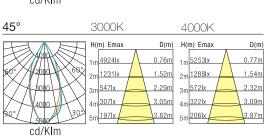
ROUND ADJUSTABLE LED DOWNLIGHT • L-SERIES

PHOTOMETRICS

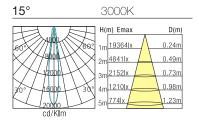
CRI>80

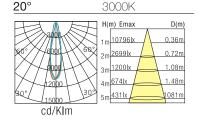


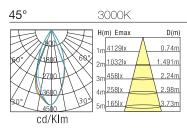




CRI>90

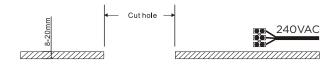




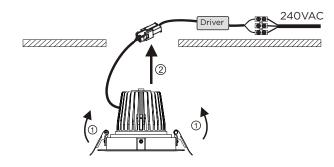


INSTALLATION INSTRUCTIONS

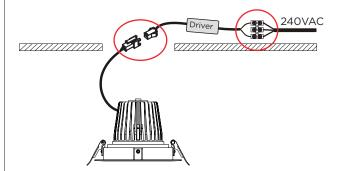
STEP 1: Cut hole to suit - refer cutout size first.



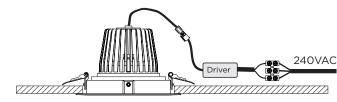
STEP 3: Fit and secure luminaire into hole.



STEP 2: Ensure power is off - never connect live! Connect and terminate accordingly.



STEP 4: Installation complete. Let there be LED!



Note: Installation to be carried out by a licensed electrician in accordance with relevant local regulations only. Do not connect live!



