CHROMAPANEL / DECK **DATASHEET**







138-146 Browns Rd, Noble Park VIC 3174

For more information please contact






17 W 600mm	3.5 W 300mm	24V DC	IP20	+50°C to -20°C	+122°F
2 Sizes	100,000h Dynamic	25,000h Full On	3 LED Options	Custom Population	
+10V Input	Smooth Dimming	Flicker Free	Thermal Management	Chroma Zone Driven	
UV Safe Polycarbonate	5m ChromaFlex	16.4' ChromaFlex			
UK Made	CE Marked	ETL Listed	3 Year Guarantee		

ChromaPanel and ChromaDeck Luminaires

- The Pulsar ChromaPanel creates a vivid panel of perfectly even colour calibrated illumination. Available in 600 and 300mm sizes, ChromaPanels are extremely flexible and are used in architecture, television, studios, concert and interior design projects. Their lightweight constructions makes for easy suspension and installation
- ChromaDeck is a hybrid of the Litedeck staging system and the innovative ChromaPanel. It is perfect for fixed installations or as part of a temporary touring stage or TV sets
- ChromaDeck is compatible with the standard Litedeck staging system and is rated for a full 125 kg dynamic load. For levelling on uneven ground all four feet are adjustable



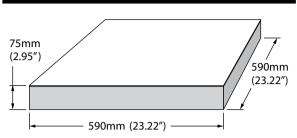
Featured products: ChromaDecl



CHROMAPANEL / DECK DATASHEET







CP600 Specification

The ChromaPanel600 is designed for use in a 600mm / 2ft (USA) grid suspended ceiling. It can also be wall mounted or used as a light source under an illuminated dance floor.-See ChromaDeck

The ChromaP anel600 is not designed to be load bearing. To be used as part of an illuminated dance floor it needs to be under an appropriate structure-such as the ChromaDeck modular dance floor. See next page for details.

Power: 520m A @ 24V DC. 17 Mains Watts via ChromaZone.

Connection: In-Line WAGO socket terminating 5m (16ft) of ChromaFlex. Each ChromaPanel is also supplied with a colour coded WAGO socket and plug to make an extension lead. Four cable storage clips are supplied on the back panel for transit / tidying.

Weight: 5.2kg (11.4lbs) inc cable.

IP Rating: IP30 May be used in a sheltered location outdoors using the CP600 Top Cover, see next page.

The front of the unit is easily removed for cleaning using the reclosable fastener strip. (This must be pressed firmly back all round when closing). The ChromaPanel is supplied with corner fixings to give extra security of fixing to the front panel when mounted vertically or suspended.


 $\textbf{Fixing:} \ \ \text{Suitable for use in suspended ceilings.} \ \ \text{An adaptor kit is available to convert the CP600 ChromaPanel for use in 2ft USA suspended ceilings.}$

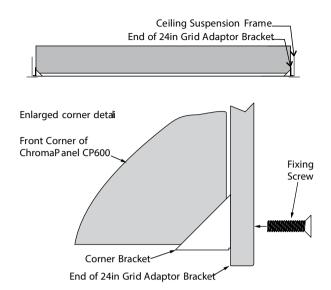
This can be bolted on to the rear with $4 \times M6$ bolts into threaded hexserts or wood screws can be put through the M6 hexserts on 440mm (17.3") square centres. M6 Eyebolts to anchor safety chains are available to suspend the ChromaP anel

OPTIONS	
Product Code:	CP600 CDECK
Accessories	C8987SS, M6 EYEBOLT 5998, CP600 TOP COVER CP600RS. RIGGING KIT

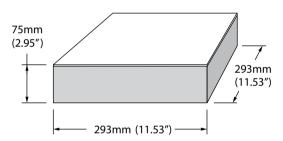
2" USA KIT

For description see above.





CHROMA PANEL 300



CP300 Specification

The ChromaPanel300 is a quarter sized version of the ChromaPanel600, four may be used within the ChromaDeck.

The ChromaPanel300 is not designed to be load bearing

Power: 130m A @ 24V DC. 4.2 Mains Watts via ChromaZone.

Connection: In-Line WAGO socket terminating 5m (16ft) of ChromaFlexLite. Each ChromaPanel is also supplied with a colour coded WAGO socket and plug. Four cable storage clips are supplied on the back panel for transit / tidying.

Weight: 1.7kg (3.7lbs) inc cable.

 $\textbf{IP Rating:} \ \textbf{IP30 May be used in a sheltered location outdoors}.$

The front of the unit is easily removed for cleaning using the reclosable fastener strip. (This must be pressed firmly back all round when closing). The ChromaP anel is supplied with corner fixings to give extra security of fixing to the front panel when mounted vertically.

Fixing: Suitable for use in suspended ceilings. Can be bolted to on the rear with $4 \times M6$ bolts into threaded hexserts or wood screws can be put through the M6 hexserts on 143 mm (5.62°) square centres. The fixings are arranged so that when four units are put together 2×2 the outside four fixing centres are the same as the ChromaP anel600 i.e. 440 mm (17.32°) apart.

OPTIONS		
Product Code:	CP300	

CHROMAPANEL / DECK **DATASHEET**



For more information please contact

lightmoves (03) 9701 2500 info@lightmoves.com.au

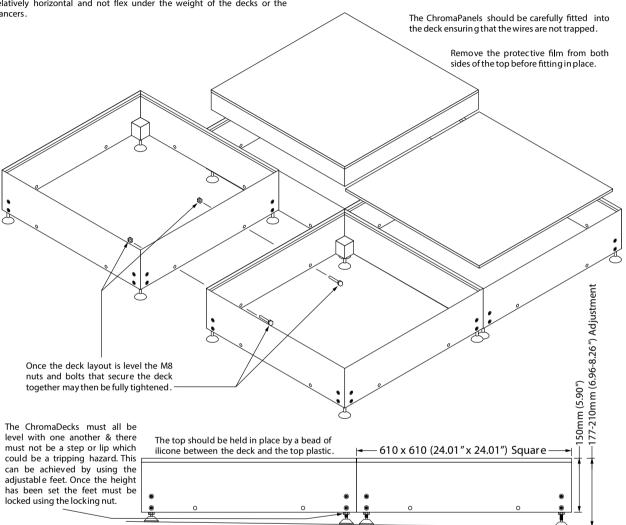
138-146 Browns Rd, Noble Park VIC 3174

CHROMA DECK

ChromaDeck Specification

ChromaDeck is a 610mm (24.01") square modular dance floor that uses either a ChromaP anel600 or 4 ChromaP anel300's as the light source.

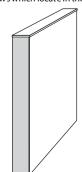
The area that the ChromaDeck will sit on should be solid, clean and relatively horizontal and not flex under the weight of the decks or the



CP600 TOP

CP600 Top Cover Specification

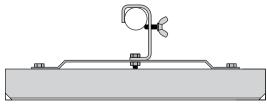
A powder coated aluminium cover for the top of a ChromaPanel600 to increase water resistance for light outdoor use. This is held in place using the existing corner clip screws which locate in the nutserts in the tray.



CP600 RIGGINGST

CP600 Rigging Strap Specification

A kit consisting of 2 x 4mm (0.15") thick, Powder Coated Straps and associated fixings to enable the CP600 to be 'Flown' using G Clamps, Half Couplers, etc. The kit includes an M6 stainless steel eye bolt for use as a safety chain fixing point.



OPTIONS		
Product Code:	5998, CP600 TOP COVER CP600RS, RIGGING KIT	