

PLCYC1 MKII LED Luminaire

A breakthrough in cyclorama lighting the PLCYC1 MKII LED Luminaire delivers smooth even cyclorama lighting in a compact light weight design. Using just 140 watts of power to illuminate drops up to 5 meters high each unit can replace the equivalent of a traditional 4 color 500 watt luminaire. A typical cyc can be powered from a single circuit using our convenient PowerCON cabling system for power along with standard DMX cables.

The PLCYC1 MKII LED Luminaire may be used for top or bottom lighting with units spaced on 1.2 meter – 4 foot centers for optimum performance and value.



PLCYC1 MKII LED Luminaire

Features

- Delivers the performance of a 500 watt cyclight with a maximum power consumption of 140 watts with a smooth even field for cycloramas up to 5m – 16ft high
- Simple spacing system 1.2m 4ft from cyc surface 1.2m - 4ft on center spacing
- Designed for top or floor mounting with kick stand yoke
- Infinite color choice from the RGBW engine and supporting color temperature in white
- Homogenized fully mixed color output light, no multiple color shadows
- 50,000 hour life before degradation in light output and quality is expected
- · Quick selection of Warm White, Cool White, and Daylight
- · Color presets simplifies matching existing light sources
- User defined on board presets states available to record your color composition
- Constant color balance down to very low light levels irrespective of intensity setting

- DMX512 Input/Output with 8 or 16-bit resolution and a simple 5-channel control
- RDM controls and setup of fixture allows device settings to be configured remotely
- On-board LCD menu is updated for ease of luminaire set up and addressing
- No ultra-violet (wavelengths of less than 400nm) for UVA, B or C or the Infrared spectrum (wavelengths of more than 775nm)
- Luminaire color: black
- Electronic universal power supply 100-240VAC
- PowerCON In and Through connectors
- cETLus listed, C-Tick, and CE marked (IP20 Rated)

Supplied by:	
lightm	ves
Melbourne 03 9701 2500	Sydney 02 9737 8988
info@lightmoves.com.au	www.lightmoves.com.au

SPECIFICATION SUBMITTAL

CONSULTANT:	PROJECT NAME:	MODEL NUMBER QUANTITY:	
DATE:	PROJECT NUMBER:	APPROVED BY:	



PLCYC1 MKII LED Luminaire

Advanced Control

The PLCYC1 MKII LED luminaire has an on-board LCD menu system for luminaire setup, control, and addressing. The revised menu system is extremely user-friendly, offering all the configuration options within a few button presses, speeding up setup.

Console Control

All PLCYC1 MKII luminaires now have added support for Remote Device Management (RDM) and DMX512 control. A choice of 8 or 16 bit control resolution or new, simple, 5-channel control is available. Extended color and color temperature control is provided by either the Strand Lighting NEO or Palette families of control consoles to simplify programming and luminaire color matching.

PLCYC1 MKII LED Engine

The PLCYC1 MKII luminaire's powerful LED engine offers exceptional performance and life. Under normal operating conditions our LED engine has a life expectancy in excess of 50,000 hours, however under worse case operating conditions with the luminaire set to continuous full output, it is possible that a small percentage of LEDs may require replacement sooner. With the new LED engine, power consumption has been reduced by approximately 7%, while color consistency has been greatly improved, ensuring unit-to-unit matching of colors.

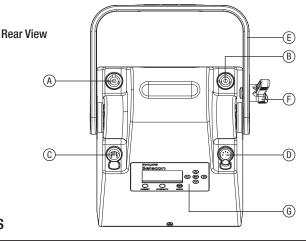


PLCYC1 MKII Luminaire Advanced Control

- 1 LCD Menu Display
 - Local controls offer the ability to access preset color temperatures; locally stored custom presets adjust intensity; colors and motorized focus.







- A PowerCON (AC) Input
- (B) PowerCON (AC) Output
- © DMX512 Input
- D DMX512 Output / Thru
- (E) Yoke Assembly
- (F) Yoke Adjustment / Locking Knob
- G LCD Display & Menu System

Technical Specifications

Source Specification

Source: True RGBW 120W LED Engine, using

custom designed LED array

Optical Specifications

Output: > 2000 lumens (Full RGBW white light)

>80 @ 4000K White LED only CRI: Beam Spread: 420 Vertical / 380 Horizontal

Electrical Specifications

Operating Voltages: 100 to 240 Volts AC (auto-ranging)

50/60 Hz Frequency:

Current Draw: 1.2 Amps (120V) / 0.6 Amps (240V)

Power Consumption:

140W With all LEDs at full RGBW (100%) - Maximum:

- Standby Power 5W (unit powered, LEDs off)

Environmental Specifications

Ambient Temperature: 0° to 40°C (32° to 104°F) IP20 Indoor Use Only IP Rating:

cETLus Listed CE, and C-Tick Marked Conformity:

Control Specifications

On-Board Menu / DMX512 / RDM DMX512 Control:

DMX512 Channels: 15 Channels (16-Bit Mode)

9 Channels (8-Bit Mode)

5 Channels (5-Channel Mode)

Mechanical Specifications

Construction: Machined aluminum, sheet metal, and

molded engineering grade plastic

components

Color: Black

Weight: 7.3 lbs / 3.3 kg (luminaire and topbox)

Shipping Specifications

Packed Size: 15.25" x 15.50" x 14.25" /

323.9 mm x 323.9 mm x 603.3 mm

12 lbs / 5.5 kg Packed Weight:

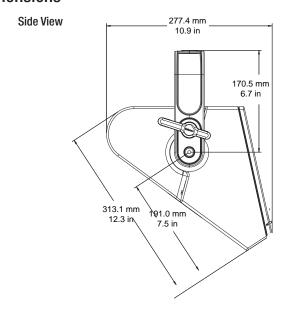




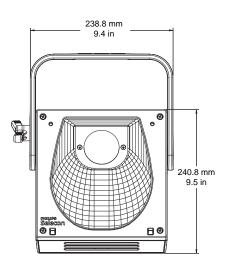




Dimensions



Front View



PHILIPS Selecon



Infinite color choices from the RGBW engine and supporting color temperatures in white.



Ordering Information

Cat No. Description

PLCYC1 MKII LED Luminaires		Accessories - AC Power Input Cables		
PLCYC1MKII1-0	03-*	PC1BE	PLCYC1 MKII Luminaire AC Power Input Cable (39 inches / 1 meter), PowerCON without AC connector (bare end) PLCYC1 MKII Luminaire AC Power Input Cable (39 inches / 1 meter), PowerCON with Stages in	
PLCYC1 MKII LE and AC Input Ca	ED Luminaire, Black, with SC C-Clamp, Safety Cable, able*	PC1GP		
*Specify AC input connector at time of ordering (GR - Edison / GP - Grounded Stagepin / GTL - Twistlock).		PC1GTL	inches / 1 meter), PowerCON with Stagepin Connector PLCYC1 MKII Luminaire AC Power Input Cable (39 inches / 1 meter), PowerCON with Twistlock Connector	
PLCYC1MKII1		D010D		
PLCYC1 MKII LED Luminaire, Black, with SC C-Clamp, Safety Cable, and AC Input Cable (bare-end, no AC input connector)		PC1GR	PLCYC1 MKII Luminaire AC Power Input Cable (39 inches / 1 meter), PowerCON with Edison Connector	
Accessories - Clamps		Accessories - AC Interconnect Cables		
SC MC	Selecon Molded Yoke Rated C-Clamp Mega Claw, Black Anodized	PC3PC	PLCYC1 MKII Luminaire PowerCON Male to PowerCON Female 2.5 Meter Cable for interconnection between units	
	Accessories - Luminaire Software Uploader (- Luminaire Software Uploader Cable	
		PEGASUS	USB Luminaire Software Programming Kit (for updating luminaire software) - includes USB Upload Cable, and Carry Bag	

Philips Selecon

Dallas

10911 Petal Street Dallas, TX 75238 Tel: +1 (214) 647-7880 Fax: +1 (214) 647-8031

Asia

Unit C, 14/F, Roxy Industrial Centre No. 41-49 Kwai Cheong Road Kwai Chung, N.T., Hong Kong Tel: +852 2796 9786 Fax: +852 2798 6545 Auckland

19-21 Kawana Street Northcote, Auckland 0627 New Zealand Tel: + 64 9 481 0100 Fax: + 64 9 481 0101

Europe

European Service & Distribution Centre Rondweg zuid 85 Winterswijk 7102 JD the Netherlands Tel: +31 (0) 543-542516

www.seleconlight.com

© Philips Group 2015 All rights reserved.

The Company reserves the right to make any variation in design, construction or descriptions contained herein, of the equipment, at any time without prior notice. E&OE

