

# Imagine Router (920)

Helvar

freedom in lighting

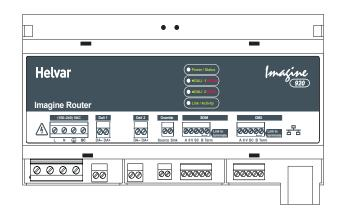


The 920 Imagine Router uses an Ethernet connection (10/100 Mb/s) as a network backbone to seamlessly combine DIGIDIM/DALI, SDIM and DMX networks.

Basic functionality is available out of the box without any programming. Helvar's Designer software allows for advanced configuration and functional programming of the router.

The system provides energy-saving features via presence detection and daylight harvesting. Further automation can be achieved through scheduled events.

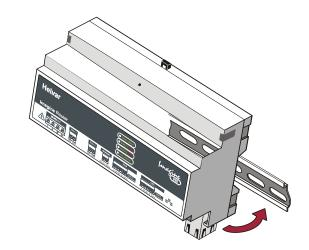
A PC can be connected to the system for diagnostics and logging purposes if required, but there is no need for PC control in daily operation, as all data is stored within the system itself. The elimination of a central controller ensures that no single point of failure can cause a total system shutdown.

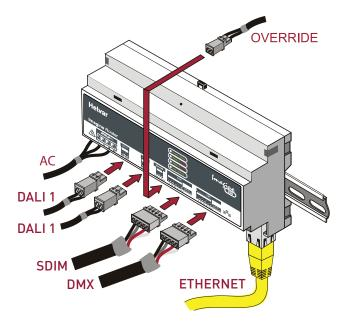


### **Key Features**

- Support for 128 DALI devices (64 DALI devices on each DALI subnet).
- Built-in real-time clock.
- Can be networked together to form large scalable systems.
- Provides local as well as central control if required.
- Compatible with other Helvar routers (905/910).
- Integration with other building systems.
- Universal supply input.

#### Installation







Technical Data

freedom in lighting

#### **Connections**

Mains cable: Solid core up to 4 mm<sup>2</sup>

Stranded up to 2.5 mm<sup>2</sup>

**DALI cable:** 0.5 mm<sup>2</sup> – 2.5 mm<sup>2</sup>

Max. length: 300 m @ 1.5 mm<sup>2</sup>

Override (OVR): Source: 3 V, 50 mA

Sink: max. 28 V, 50 mA

SDIM/DMX: Low-loss RS485 Type

(multistranded, twisted and shielded), 3 or 4 cores + screen

0.22 mm² – 1.5 mm² Max. length: 1 km

**Ethernet:** 1 × RJ45 10/100 Mb/s, Cat 5E up

to 100 m

(Auto MDI/MDI-X crossover)

Power supply

Mains supply: 100 VAC - 240 VAC (nominal)

85 VAC – 264 VAC (absolute)

45 Hz - 65 Hz

**Power consumption:** 23 VA (DALI subnet fully loaded)

Power circuit protection: External protection max. 6 A.

Earth mandatory.

**DALI** output supply

**DALI-OUT current:** 2 × 250 mA (current limited)

Mechanical data

**Dimensions:** 9U – 160 mm × 100 mm × 58 mm

Weight: 260 g

Mounting: DIN Rail. Keep mains and DALI

wiring separate from Ethernet

cable.

IP code: IP30 (IP00 at connectors)

Operating and storage conditions

Ambient temperature: 0 °C to 40 °C

Relative humidity: Max. 90 %, noncondensing

Storage temperature:  $-10 \, ^{\circ}\text{C}$  to  $70 \, ^{\circ}\text{C}$ 

**Conformity and standards** 

DALI data transfer: DALI standard IEC 62386, with

Helvar extensions

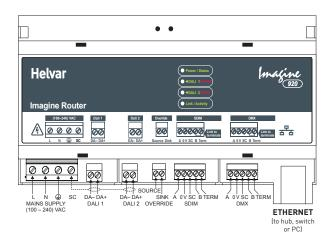
**EMC emission:** EN 55022 Class A

EMC immunity: EN 55024 Safety: EN 60950

**Environment:** Complies with WEEE and RoHS

directives.

## Inputs/Outputs



## Dimensions (mm)

