

Date:	_Type:
Firm Name:	
Project:	

iW Burst Powercore

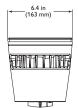
14° spread lens

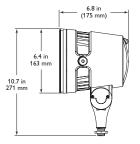
Architectural and landscape LED spotlight with intelligent white light

iW Burst Powercore is a high-output, exterior-rated LED spotlight designed for accent and site lighting. iW Burst Powercore combines channels of warm and cool LEDs to offer variable color temperatures ranging from 2700 K – 6500 K. Architectural and Landscape versions support a range of uplighting, floodlighting, and decorative lighting applications.

- Integrates patented Powercore technology— Powercore rapidly, efficiently, and accurately controls power output to fixtures directly from line voltage, eliminating the need for an external power supply. Contractor-friendly installation dramatically simplifies installation and lowers total system cost.
- Flexible mounting in architectural applications
 — Architectural fixtures feature an integrated yoke with canopy base for mounting to standard US junction boxes or directly to a flat surface or substrate as local codes permit.
- Support for a wide range of landscape applications — Landscape fixtures feature a 1/2 in NPT threaded post for mounting to standard junction boxes and third-party mounting accessories such as stanchion mounts, posts, and stakes for use in softscape and hardscape applications.
- Wide range of color temperature and brightness — Channels of warm white and cool white LEDs produce color temperatures ranging from 2700 K – 6500 K.
- Exchangeable optics and accessories —
 Available 14°, 23°, 41°, and asymmetric
 10° x 41° spread lenses project a soft-edge
 beam to support a wide range of lighting
 applications. Native 8° beam angle offers
 extended light projection. Available glare
 shields block spill light, while honeycomb
 louvers limit the spread of light for a more
 focused and intense beam.
- Versatile light positioning Fixtures can tilt through a full 180°. Architectural fixtures also rotate through a full 360° for precise aiming.

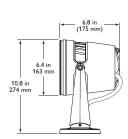
iW Burst Powercore Landscape







iW Burst Powercore Architectural





- Universal power input range Accepts a universal power input range of 100 – 240 VAC, allowing long fixture runs and consistent installation in any location around the world.
- Outdoor rated With a rugged, die-cast aluminum housing fully sealed for maximum fixture life and IP66-rated for outdoor applications, iW Burst Powercore is ideal for use in damp or wet locations.

For detailed product information, please refer to the iW Burst Powercore Product Guide at www. philipscolorkinetics.com/ls/intelliwhite/iwburstpc/



Specifications

Due to continuous improvements and innovations, specifications may change without notice.

	•	, ,		
Item	Specification	Details		
	Color Temperature*	2700 K – 6500 K		
	Lumens†	960		
	Efficacy (Im / W)	32.2		
	Lumen Maintenance‡	50,000 hours L ₇₀ @ 25° C 40,000 hours L ₇₀ @ 50° C 50,000 hours L ₅₀ @ 25° C 50,000 hours L ₅₀ @ 50° C		
Electrical	Input Voltage	100 – 240 VAC, auto-switching, 50 / 60 Hz		
Electrical	Power Consumption	30 W maximum at full output, steady state		
	Interface	Data Enabler Pro (DMX / Ethernet)		
Control	Control System	Philips full range of controllers, including Light System Manager, iPlayer 3, and ColorDial Pro, or third-party controllers		
	Dimensions (Height x Width x Depth)	10.8 \times 8.0 \times 6.8 in (274 \times 204 \times 175 mm) Architectural 10.7 \times 6.4 \times 6.8 in (271 \times 163 \times 175 mm) Landscape		
	Weight	11 lb (5 kg) Architectural 7.4 lb (3.4 kg) Landscape		
	Housing	Die-cast aluminium, powder-coated finish		
	Lens	Tempered glass		
Physical	Fixture Connections	6 ft (1.8 m) unified power / data cable with flying leads $$ Architectural 6 in (152 mm) flying leads $$ Landscape		
	Temperature Ranges	-40° – 122° F (-40° – 50° C) Operating -4° – 122° F (-20° – 50° C) Startup -40° – 176° F (-40° – 80° C) Storage		
	Vibration Resistance	ANSI C136.31 (Architectural only)		
	Humidity	0 – 95%, non-condensing		
	Fixture Run Lengths	To calculate fixture run lengths and total power consumption for your specific installation, download the Configuration Calculator from www.philipscolorkinetics.com/support/install_tool/		
Certification	Certification	UL / cUL, FCC Class A, CE, PSE, C-Tick, CQC, SAA		
and Safety Environment Dry / Damp / Wet Location, IP66				
* C-I		IN A COTS as defined in ANIA		

 $^{^{}st}$ Color temperatures conform to nominal CCTs as defined in ANSI Chromaticity Standard C78.377A.













OPTIBIN°

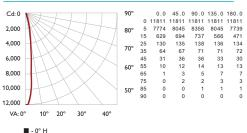
POWERCORE°

† Lumen measurement complies with IES LM-79-08 testing procedures

Photometrics

iW Burst Powercore 14° spread lens

Polar Candela Distribution



Illuminance at Distance

	Center Beam fc	Beam Width
4.0 ft	738 fc	0.9 ft 1.0 ft
8.0 ft	185 fc	1.8 ft 2.0 ft
2.0 ft	82 fc	2.7 ft 3.0 ft
6.0 ft	46 fc	3.6 ft 4.0 ft
0.0 ft	30 fc	4.6 ft 5.0 ft
4.0 ft	21 fc	5.5 ft 6.0 ft

108.5 ft (33.1 m)	Vert. Spread: 13.0
1 fc maximum distance	Horiz. Spread: 14.2°

	Lumens	960
or lux multiply fc by 10.7	Efficacy	32.2 lm / W

CHROMACORE

Accessories

7 10000001100			
Item	Housing Color / Type	Item Number	Philips 12NC
Trim Ring	Gray	120-000103-00	910503701212
45° Glare Shield	Gray	120-000103-01	910503701213
Full Height Glare Shield	Gray	120-000103-02	910503701214
Honeycomb Louver	Black	120-000104-00	910503701215
Spread Lenses	14°	120-000080-00	910503700609
	23°	120-000080-01	910503700610
	41°	120-000080-02	910503700611
	10° x 41°	120-000080-03	910503700612

Use Item Number when ordering in North America.

Fixtures and Data Enabler Pro Housing Color /Type Item Number Philips 12NC

Item	Housing Color / Type	Item Number	Philips 12NC
iW Burst Powercore, Landscape (UL / cUL / CE)	Gray	523-000064-00	910503702055
	Black	523-000064-03	910503702139
	White	523-000064-06	910503702142
iW Burst Powercore, Architectural (UL / cUL / CE)	Gray	523-000064-01	910503702056
	Black	523-000064-04	910503702140
	White	523-000064-07	910503702143
iW Burst Powercore, Architectural (CQC)	Gray	523-000064-02	910503702138
	Black	523-000064-05	910503702141
	White	523-000064-08	910503702144
Data Enabler Pro	3/4 in / 1/2 in NPT (US trade size conduit)	106-000004-00	910503701210
	PG21 / PG13 (metric size conduit)	106-000004-01	910503701211

Use Item Number when ordering in North America.



Philips Color Kinetics 3 Burlington Woods Drive Burlington, Massachusetts 01803 USA Tel 888.385.5742 Tel 617.423.9999 Fax 617.423.9998 www.philipscolorkinetics.com

 $\label{eq:copyright} \textbf{ @ 2010-2012 Philips Solid-State Lighting Solutions, Inc. \ All \ rights \ reserved.}$ $Chromacore, Chromasic, CK, the \ CK \ logo, Color \ Kinetics, the \ Color \ Kinetics \ logo, Color Blast,$ ColorBlaze, ColorBurst, ColorGraze, ColorPlay, ColorReach, iW Reach, eW Reach, eW Fuse, DIMand, Essential/White, eW, iColor, iColor Cove, IntelliWhite, iW, iPlayer, Optibin, and Powercore are either registered trademarks or trademarks of Philips Solid-State Lighting Solutions, Inc. in the United States and / or other countries. All other brand or product names are trademarks or registered trademarks of their respective owners. Due to continuous improvements and innovations, specifications may change without notice. DAS-000083-02 R03 07-12

[‡] L70 = 70% lumen maintenance (when light output drops below 70% of initial output). L₅₀ = 50% lumen maintenance (when light output drops below 50% of initial output). Ambient luminaire temperatures specified. Lumen maintenance calculations are based on lifetime prediction graphs supplied by LED source manufacturers. Calculations for white-light LED fixtures are based on measurements that comply $with \ IES\ LM-80-08\ testing\ procedures.\ Refer\ to\ www.philipscolorkinetics.com/support/appnotes/Im-80-08.pdf$ for more information.