Date:

\_Type: \_



Firm Name: \_

Project: \_

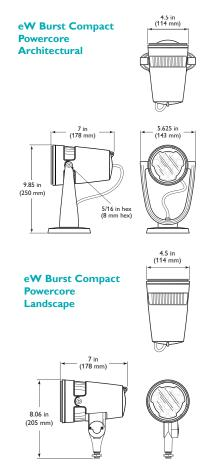
## eW Burst Compact Powercore 10° x 41° asymmetric spread lens

# Compact architectural and landscape LED spotlight with solid white light

eW Burst Compact Powercore is a high-output, exterior LED spotlight designed for accent and site lighting. Architectural and Landscape versions deliver high-quality white light in a warm 2700 K and a neutral 4000 K to support a range of uplighting, floodlighting, and decorative lighting applications.

- Integrates patented Powercore technology Powercore rapidly, efficiently, and accurately controls power output to fixtures directly from line voltage, eliminating the need for an external power supply.
- Flexible mounting in architectural applications

   Architectural fixtures feature an integrated yoke with canopy base for mounting to standard U.S. junction boxes or directly to a flat surface or substrate as local codes permit.
- Support for a wide range of landscape applications — Landscape fixtures feature a 1/2 in NPT threaded post for mounting to standard junction boxes and third-party mounting accessories such as stanchion mounts, posts, and stakes for use in softscape and hardscape applications.
- Exchangeable optics and accessories Available 14°, 23°, 41°, and asymmetric 10° x 41° spread lenses project a soft-edge beam to support a wide range of lighting applications. Native 8° beam angle offers extended light projection. Available glare shields block spill light, while honeycomb louvers limit the spread of light for a more focused and intense beam.
- Versatile light positioning Fixtures can tilt through a full 180°. Architectural fixtures can also rotate through a full 360° for precise aiming. Locking screws accept standard hex wrenches to secure fixtures firmly in position.
- Universal power input range Accepts a universal power input range of 100 to 277 VAC, allowing the installation of multiple units in a continuous run.
- Dimming capability Patented DIMand technology offers smooth dimming capability with selected commercially available reverse-phase ELV-type dimmers.



 Outdoor rated — With a rugged, die-cast aluminum housing fully sealed for maximum fixture life and IP66-rated for outdoor applications, eW Burst Compact Powercore is ideal for use in damp or wet locations.

For detailed product information, please refer to the eW Burst Compact Powercore Product Guide at www.philipscolorkinetics.com/ls/ essentialwhite/ewburstcompactpc/



### **Specifications**

Due to continuous improvements and innovations, specifications may change without notice.

ltem	Specification	Details			
Output	Lumens <sup>+</sup>	557 (2700 K*) 695 (4000 K*)			
	Efficacy (Im / VV)	37.4 (2700 K) 46.3 (4000 K)			
	CRI	83 (2700 K) 81 (4000 K)			
	Lumen Maintenance‡	90.000 hours L70 @ 25° C         50,000 hours L70 @ 50° C           120,000 hours L50 @ 25° C         90,000 hours L50 @ 50° C			
Electrical	Input Voltage	100 – 277 VAC, auto-switching, 50 / 60 Hz			
	Power Consumption	15 W maximum at full output, steady state			
	Power Factor	.995 @ 120 VAC (2700 K) .994 @ 120 VAC (4000 K)			
Control	Dimming	Compatible with selected commercially available reverse-phase ELV-type dimmers§			
Physical	Dimensions (Height x Width x Depth)	9.85 x 4.5 x 7.0 in (250 x 114 x 178 mm) Architectural 8.06 x 4.5 x 7.0 in (205 x 114 x 178 mm) Landscape			
	Weight	8.7 lb (3.9 kg) Architectural 4.4 lb (2.0 kg) Landscape			
	Housing	Die-cast aluminium, powder-coated finish			
	Lens	Tempered glass			
	Fixture Connections	6 ft (1.8 m) unified power / data cable with flying leads Architectural 6 in (152 mm) flying leads Landscape			
	Temperature Ranges	-40° – 122° F (-40° – 50° C) Operating -4° – 122° F (-20° – 50° C) Startup -40° – 176° F (-40° – 80° C) Storage			
	Fixture Run Lengths	To calculate fixture run lengths and total power consumption for your specific installation, download the Configuration Calculator from www.philipscolorkinetics. com/support/install_tool/			
	Vibration Resistance	ANSI C136.31 (Architectural only)			
	Humidity	0 – 95%, non-condensing			
Certification and Safety	Certification	UL / cUL, FCC Class A, CE, C-Tick, CQC, SAA			
	Environment	Dry / Damp / Wet Location, IP66			

\* Color temperatures conform to nominal CCTs as defined in ANSI Chromaticity Standard C78.377A.

† Lumen measurement complies with IES LM-79-08 testing procedures

± L70 = 70% lumen maintenance (when light output drops below 70% of initial output). L50 = 50% lumen maintenance (when

light output drops below 50% of initial output). Ambient luminaire temperatures specified, Lumen maintenance calculations are based on lifetime prediction graphs supplied by LED source manufacturers. Calculations for white-light LED fixtures are based on measurements that comply with IES LM-80-08 testing procedures. Refer to www.philipscolorkinetics.com/support/appnotes/ Im-80-08.pdf for more information.

§ Refer to www.philipscolorkinetics.com/support/appnotes/ for specific details

#### **Fixtures and Accessories**

#### Use Item Number when ordering in North America.

ltem	Туре	Housing Color <sup>1</sup>	Item Number	Philips 12NC
eW Burst Compact Powercore	2700 K	Gray	523-000059-00	910503701661
Landscape (UL / cUL / CE)	4000 K	Gray	523-000059-01	910503701662
eW Burst Compact Powercore	2700 K	Gray	523-000059-02	910503701663
Architectural (UL / cUL)	4000 K	Gray	523-000059-03	910503701664
eW Burst Compact Powercore	2700 K	Gray	523-000059-04	910503701665
Architectural (CE)	4000 K	Gray	523-000059-05	910503701666
eW Burst Compact Powercore	2700 K	Gray	523-000059-06	910503701747
Architectural (CQC)	4000 K	Gray	523-000059-07	910503701748
Trim Ring	Gray	120-000103-03	910503701420	
45° Glare Shield	Gray	120-000103-04	910503701421	
Full Height Glare Shield		Gray	120-000103-05	910503701422
Honeycomb Louver		Black	120-000104-01	910503701419
	14°		120-000080-04	910503701415
Course of Longerous	23°		120-000080-05	910503701416
Spread Lenses	41°		120-000080-06	910503701417
	10° x 41° asymmetric		120-000080-07	910503701418

<sup>1</sup> Refer to How to Order Specification Sheet for additional housing colors.

Philips Color Kinetics

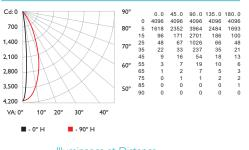


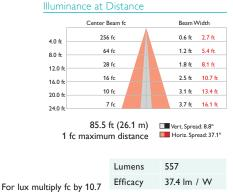
3 Burlington Woods Drive Burlington, Massachusetts 01803 USA Tel 888.385.5742 Tel 617.423.9999 Fax 617.423.9998 www.philipscolorkinetics.com

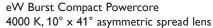
#### **Photometrics**

eW Burst Compact Powercore 2700 K, 10° x 41° asymmetric spread lens

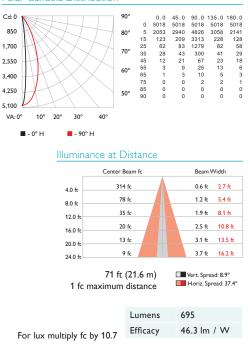
Polar Candela Distribution







Polar Candela Distribution



Copyright © 2010 - 2012 Philips Solid-State Lighting Solutions, Inc. All rights reserved. Chromacore, Chromasic, CK, the CK logo, Color Kinetics, the Color Kinetics logo, ColorBlast, ColorBlaze, ColorBurst, ColorGraze, ColorPlay, ColorReach, iW Reach, eW Reach, eW Fuse, DIMand, EssentialWhite, eW, iColor, iColor Cove, IntelliWhite, iW, iPlayer, Optibin, and Powercore are either registered trademarks or trademarks of Philips Solid-State Lighting Solutions, Inc. in the United States and / or other countries. All other brand or product names are trademarks or registered trademarks of their respective owners. Due to continuous improvements and innovations, specifications may change without notice. DAS-000032-10 R03 07-12